

CLIL Lesson Plan



Group: Private Secondary Art School



Time: 4 years studies



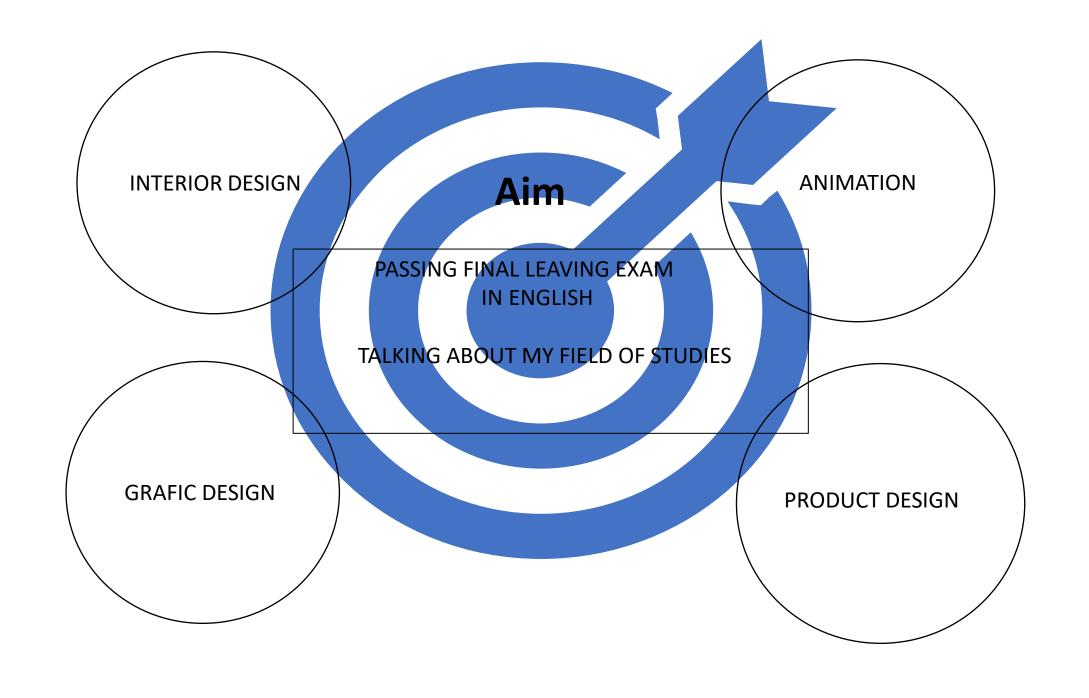
Topic: Creating a structure to implimment CLIL to our school



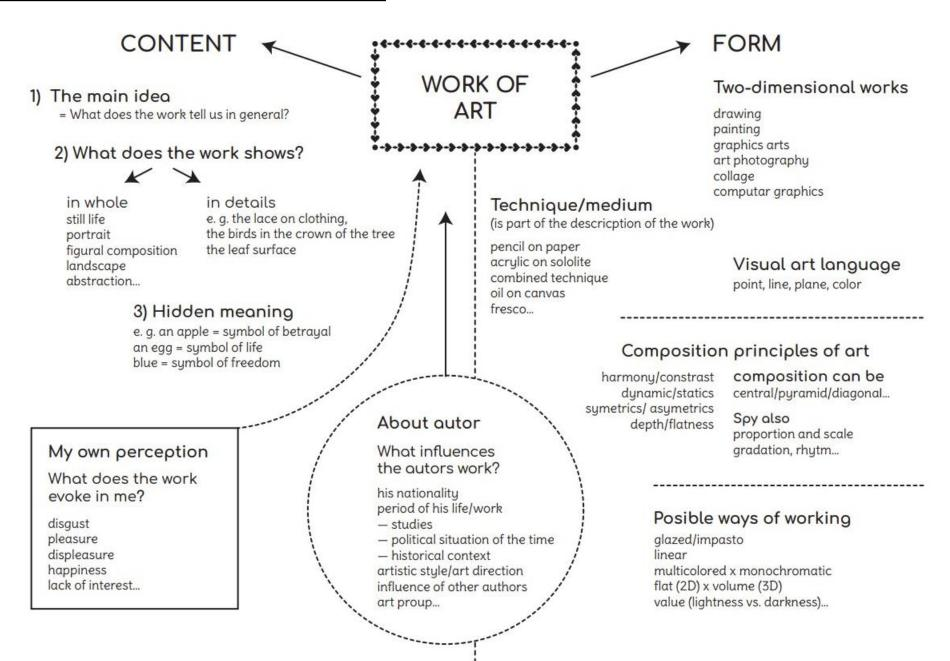
Previous knowledge/skills: English from level A2-B1



Aim: Passing the Final Leaving Examination in English - talking about my field of studies



DESCRIBING AN ARTWORK IN GENERAL



OBJECTIVE OF TODAYS LESSON - HOW TO TALK ABOUT ART

- 1. CONTENT DESRIBING A PAINTING
- 2. VOCABULARY PREPOSITIONS, COLOURS
- 3. GRAMMAR PRESENT CONTINUOUS, GIVING OPINION



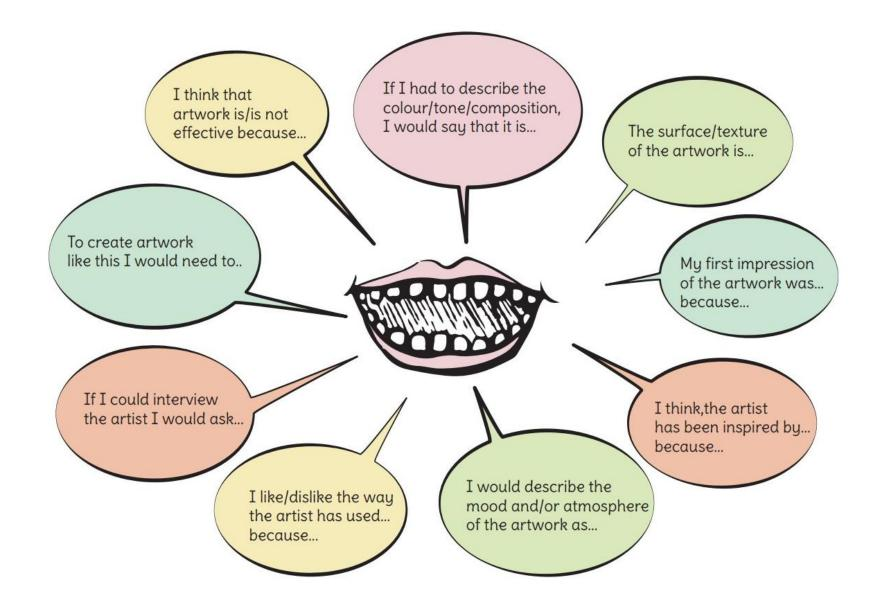


HOW TO TALK ABOUT ART?

https://www.youtube.com/watch?v=lEtJzl4eKrA&t=32s



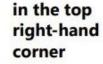
1. DESCRIBING A PICTURE – USEFULL PHRASES




HOW TO DESCRIBE A PAINTING

What can we see in the painting? (the content)

in the top left-hand corner at the top



on the left



on the right

in the bottom left-hand corner

in the bottom

in the bottom right-hand corner

HOW TO DESCRIBE A PAINTING: Colours

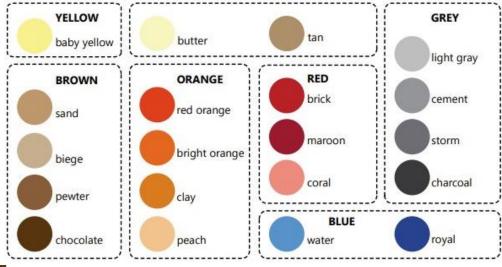
What colors can we see in the painting?

in the top left-hand corner at the top

in the top right-hand corner



Find different hues of basic colours in this painting.



in the bottom left-hand corner in the bottom

in the bottom right-hand corner

333

See how much you remember

Painting number 1 Henri de Toulouse-Lautrec

Was there a palm tree in the picture if yes where was it in the picture

Where were the musician in the picture

Was there a man or women siting in the middle of the picture

Painting number 2

What was the colour of the ladies dress What colour was the upholstery of the chair

- How many hours of CLIL to add to current school curriculum
- In which year should CLIL step in
- Apart of subject teacher should there be support from an English teacher, if yes in what way
- Should my aim be to implement soft or hard CLIL
- What effect will using CLIL have on my content teaching